



# IC-FR5000 IC-FR6000

HF REPEATER

JHE REPEATER















IDAS digital/ analog FM

IDAS Trunking (With UC-FR5000)

Two RF modules in one unit (option)

50W output 25W full duty

5-Tone, DTMF CTCSS, DTCS

2U height rackmount

32ch memory, dot-matrix LCD



# Value, Performance and Flexibility: All Standard



VHF Repeater
IC-FR5000

UHF Repeater
IC-FR6000

# 19-inch rack mount, 2U height low profile design

The IC-FR5000 series uses only 2U height. This low profile configuration allows you to stack multiple units in an industry standard 19-inch rack and provides great space efficiency.

# Two RF modules in one unit

The IC-FR5000 series has an internal space for installing another RF unit. Two RF modules\* can be installed and can be programmed and operated independently. LEDs on the front panel show both channel conditions.

\* Optional UR-FR5000/UR-FR6000 required.



Two RF units can be installed inside. (Left side is an option.)

# 25W 100% duty cycle operation\*

Employing a high performance power amplifier, the IC-FR5000 series provides a reliable 100% duty cycle operation at 25W output. When need higher power, the optional UR-PA5000 series power amplifier provides 100W output power with a 50% duty cycle and 50W output with 100% duty cycle. (\* Ambient temperature: 25°C)

# 32 channel capacity and 5 programmable buttons

The 12-digit dot-matrix display, 5 programmable buttons, 32 memory channels and internal speaker allow you to use the repeater as a simple base station or to check repeater activity.

# Multiple CTCSS, DTCS tone and RAN code decode

The IC-FR5000 series decodes multiple CTCSS and DTCS as well as digital RAN (Radio Access Number) codes on a per channel basis (up to 16 tones/codes) and downlinks the received signal with a specified tone/code. This function is useful for sharing a channel with multiple groups and provides quiet stand-by while using other groups.



# D-SUB 25-pin accessory connector

The IC-FR5000 series has a programmable D-SUB 25-pin accessory connector for connecting various trunking controllers or external remote control devices. Also, modulation/demodulation signals can be input/output from the D-SUB connector.

# **Superior receiver performance**

The IC-FR5000 series has class leading receiver performance of selectivity and intermodulation rejection. It improves the quality of the repeater service even under congested band conditions.

# **Voice scrambler**

The built-in inversion type\* voice scrambler provides secure conversation as standard. When a more secure system is required, the 32 code non-rolling type voice scrambler UT-109R\* and 1020 code rolling type UT-110R\* are available as an option. In IDAS digital mode, a 15-bit encryption key provides over 32,000 scrambling codes.

\*These voice scramblers (inversion type, UT-109R and UT-110R) are available with analog mode only.

# Built-in audio compander\*

The built-in audio compander improves the signal to noise ratio and provide clear audio. \* Analog mode only.

# Other features

- PTT priority setting (Local Mic., external PTT or repeater operation)
- 5-Tone and DTMF encoder/decoder\*
- CW ID transmitter
- ±0.5ppm high stability oscillator
- Normal and priority scan
- Convenient key assign stickers supplied
- Quick and easy programming from a PC
- Beat cancel capability
- Low voltage alert\*
- \* For analog mode only



# The IC-FR5000 series is ready for IDAS™ trunking and IDAS™ conventional.



# Spectrum efficiency

The IDAS system utilizes 6.25kHz narrowband FDMA technology. This system is not only spectrum efficient but meets the FCC 2013 deadline for narrow band compliance.



# Audio quality and coverage

When compared to an analog FM signal, digital easily outperforms analog in audio clarity at the fringes of the communication range, thus providing more reliable audio over a greater total area, even if the coverage footprint is the same as analog FM.



# Secure conversation

The digital modulation/demodulation makes it difficult to decode the IDAS digital signal by using the current scanner receivers at this time. The digital voice scrambler adds security on your conversation.



# IDAS™ Trunking

The IDAS trunking conforms with NXDN™ type-D trunking protocol. The IDAS trunking is a distributed system which does not use a dedicated control channel.



# Flexible IP Network

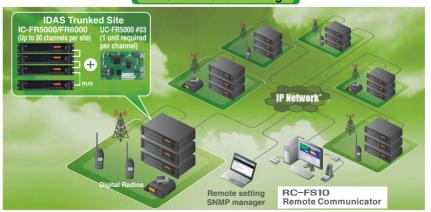
The IDAS multi-site trunking/conventional system integrates IP network capability in the system and extends your communication coverage. The remote communicator, RC-FS10, creates an IP-based virtual radio on a PC and works as a simple dispatcher.



# Flexible migration path

The IDAS system allows you to scale migration to narrow band digital at your own pace and needs, while running your existing analog system. The IDAS radios can receive both analog and IDAS conventional mode signals on a single channel.

# **IDAS** multi-site trunking



# IDAS multi-site conventional



\*1 Note: Private IP Network or VPN Tunnels through the Internet with Static endpoints. Please see the IDAS brochure for details

# IC-FR5000 · IC-FR6000

### **SPECIFICATIONS**

	IC-FR5000	IC-FR6000	
GENERAL			
Frequency coverage	136-174MHz	400-470, 450-512, 450-520	
		350-400* MHz (* Non-FCC	
Number of channels	Max. 32 channels		
Channel spacing	6.25/12.5/25kHz, 7.5/15.0/30kHz	6.25/12.5/25kHz	
Type of emission	16K0F3E, 11K0F3E/F7E/F7D/F7W, 8K50F3E,*  4K00F1E/F1D/F3E (* VHF EXP version only)		
Frequency stability	±0.5ppm		
Antenna impedance	50Ω (Type-N × 2)		
Operating temperature range	-30°C to +60°C; -22°F to +140°F		
Power supply voltage	13.6V DC		
Current drain (at 13.6V DC)			
TX 50W	15A		
RX Max. audio	1.9A		
Stand-by	500mA, 400mA (FAN, LCD backlight off)		
Dimensions (W×H×D)	483×88×260 mm ; 19.02×3.46×10.24 in		
Weight	5.6kg; 12.3lb (approx.)		
TRANSMITTER	,	0.0 (approx.)	
Output power	50W (adjustable to 5W)		
100% duty cycle	25W (at 25°C)		
Max. frequency deviation	±5.0kHz/±2.5kHz (W/N)		
Spurious emissions	80dB typ.		
FM hum and noise	52/49dB typ. (W/N)	50/45dB typ. (W/N)	
Audio harmonic distortion	1% typ. (40% deviation)		
FSK error	5% Max. (Digital)		
Microphone impedance	$600\Omega$ (8-pin modular)		
RECEIVER			
Sensitivity 12dB SINAD	0.30μV typ.	0.25µV typ.	
5% BER	0.25μV typ.	0.25μV typ.	
Adjacent channel	80/56dB typ. (W/N)	78/56dB typ. (W/N)	
selectivity	63dB typ. (Digital)	63dB typ. (Digital)	
Spurious response	90dB typ. (W/N)	70dB typ. (W/N)	
	90dBµV typ.emf (Digital)	65dBµV typ.emf (Digital)	
Intermodulation rejection	78dB typ. (W/N)	70dB typ. (W/N)	
	75dBµV typ. emf (Digital)	65dBµV typ. emf (Digital)	
Hum and noise ratio	52/50/66dB typ. (W/N/D)	50/45/55dB typ. (W/N/D)	
Audio output power	4.0W typ. at 5% distortion with a $4\Omega$ load		
External speaker connector	2-conductor 3.5 (d) mm (1/8")/4Ω		
	dance with TIA-603-B (for FM)		

Measurements made in accordance with TIA-603-B (for FM) and EN 301 166 (for Digital) All stated specifications are subject to change without notice or obligation.

25kHz bandwidth is no longer available for FCC Part 90 licensees for USA versions. Ask your dealer if you need 25kHz bandwidth.

# **Applicable U.S. Military Specifications**

Standard	MIL 810 F	
	Method	Procedure
High Temperature	501.4	I, II
Low Temperature	502.4	I, II
Dust	510.4	I
Vibration	514.5	I
Shock	516.5	I


Also meets equivalent MIL-STD-810-C, -D and -E.

### **Supplied Accessories**

DC power cable

Handle kits

• Key assign stickers



# **OPTIONS**







POWER AMPLIFIERS UR-PA5000: 136–174MHz, UR-PA6000: 400–470, 450–520MHz 50W 100% duty, 100W 50% duty



# UR-FR6000: 400–470, 450–512, 450–520, 350–400MHz, 50W

CHANNEL MODULES

UR-FR5000: 136-174MHz, 50W


# IDAS TRUNKING/NETWORK CONTROLLER UC-FR5000

#01 IDAS single-site trunking #02 IDAS multi-site conventional #03 IDAS multi-site trunking









Count on us!

Icom, Icom Inc. and the Icom Iogo are registered trademarks of Icom Incorporated (Japan) in the United States, the United Kingdom, Germany, France, Spain, Russia, Japan and/or other countries. IDAS, IDAS logo are trademarks of Icom Incorporated. NXDN is a trademark of Icom Incorporated and JVC KENWOOD Corporation. All other trademarks are the properties of their respective holders.

### . . . . .

Icom America Inc. 2380 116th Avenue NE, Bellevue, WA 98004, U.S.A. Phone: +1 (425) 454-8155 Fax: +1 (425) 454-1509 E-mail: sales@icomamerica.com URL: http://www.icomamerica.com

# Icom Canada

Glenwood Centre #150-6165 Highway 17, Delta, B.C., V4K 5B8, Canada Phone :+ 1 (604) 952-4266 Fax :+1 (604) 952-0090 E-mail : info@icomcanada.com

# Icom Brazil

Rua Pernambuco, 353 - Sala 901 Belo Horizonte, M.G. 30130-150, Brazil Phone: +55 (31) 3582 8847

30130-150, Brazil Phone: +55 (31) 3582 8847 Fax : +55 (31) 3582 8987 E-mail: sales@icombrazil.com

### Icom (Europe) GmbH

ICOM Inc. 1-1-32, Kami-minami, Hirano-ku, Osaka 547-0003, Japan Phone: +81 (06) 6793 5302 Fax: +81 (06) 6793 0013

Communication Equipment
Auf der Krautweide 24
65812 Bad Soden am Taunus, Germany
Phone : +49 (6196) 76685-0
Fax : +49 (6196) 76685-50
E-mail : into@icomeurope.com

URL: http://www.icomeurope.com

# Icom Spain S.L.

Ctra. Rubi, No. 88 "Edificio Can Castanyer" Bajos A 08174, Sant Cugat del Valles, Barcelona, Spain Phone: +34 (93) 590 26 70 Fax : +34 (93) 589 04 46

Phone: +34 (93) 590 26 70 Fax : +34 (93) 589 04 46 E-mail: icom@icomspain.com URL : http://www.icomspain.com

### Icom Polska

81-850 Sopot, ul. 3 Maja 54, Poland Phone : +48 (58) 550 7135 Fax : +48 (58) 551 0484

E-mail:icompolska@icompolska.com.pl
URL:http://www.icompolska.com.pl

# Icom (UK) Ltd.

Blacksole House, Altira Park, Herne Bay, Kent, CT6 6GZ, U.K. Phone: +44 (0) 1227 741741 Fax: +44 (0) 1227 741742 E-mail: info@icomuk.co.uk URL: http://www.icomuk.co.uk

# Icom France s.a.s.

Zac de la Plaine,
1 Rue Brindejonc des Moulinais, BP 45804,
31505 Toulouse Cedex 5, France
Phone: +33 (5) 61 36 03 03
Fax : +33 (5) 61 36 03 00
E-mail: icom@icom-france.com
URL : http://www.icom-france.com

# Icom (Australia) Pty. Ltd.

Unit 1 / 103 Garden Road, Clayton, VIC 3168 Australia Phone : +61 (03) 9549 7500 Fax : +61 (03) 9549 7505 E-mail : sales@icom.net.au URL : http://www.icom.net.au

# Icom New Zealand

www.icom.co.jp/world

146A Harris Road, East Tamaki, Auckland, New Zealand Phone: +64 (09) 274 4062 Fax: +64 (09) 274 4708 E-mail: inquiries@icom.co.nz URL: http://www.icom.co.nz

### Asia Icom Inc.

6F No. 68, Sec. 1 Cheng-Teh Road, Taipei, Taiwan, R.O.C. Phone: +886 (02) 2559 1899 Fax: +886 (02) 2559 1874 E-mail: sales@asia-icom.com URL: http://www.asia-icom.com

# Beijing Icom Ltd.

TICO7, Long Silver Mansion, No.88, Yong Ding Road, Haidian District, Beijing, 100039, China Phone: +86 (101) 5889 5391/5392/5393 Fax : +86 (101) 5889 5395 E-mail: bjicom@bjicom.com URL : http://www.bjicom.com Your local distributor/dealer: